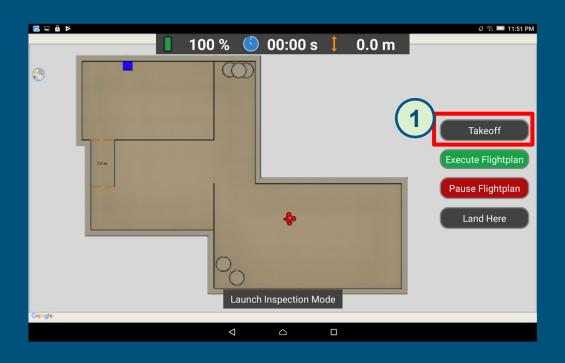
Module 3

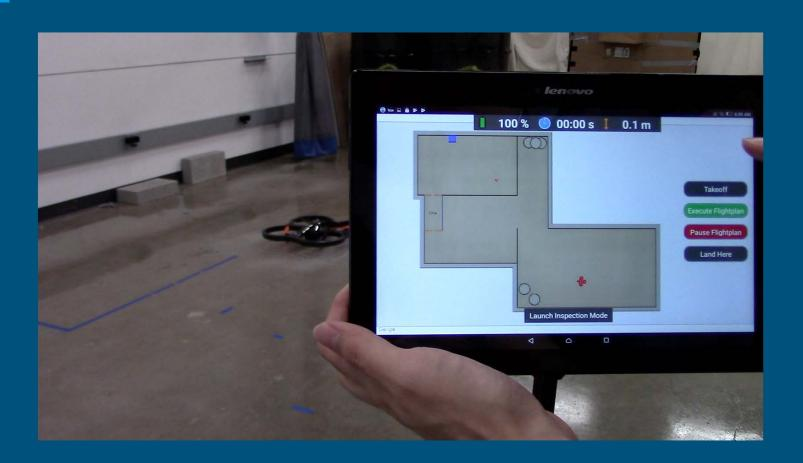
How to Take Off & Land

Supervisory Control App – Takeoff

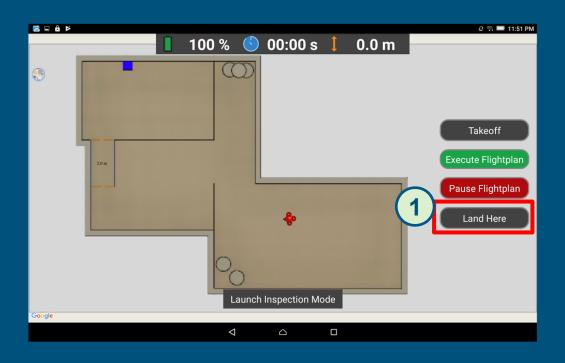


- 1. Pressing the Takeoff button will turn on the drone, and the drone will take off immediately.
- 2. By default, the drone will hover at a height of 1 meter above the ground.

Supervisory Control App – Takeoff (Video)



Supervisory Control App - Landing



- 1. In order to land at the current position, press the Land Here button.
- 2. It will land the drone.
- 3. Also, it will completely turn off the rotors.

Supervisory Control App – Landing (Video)



Congratulations!

End of Module 3